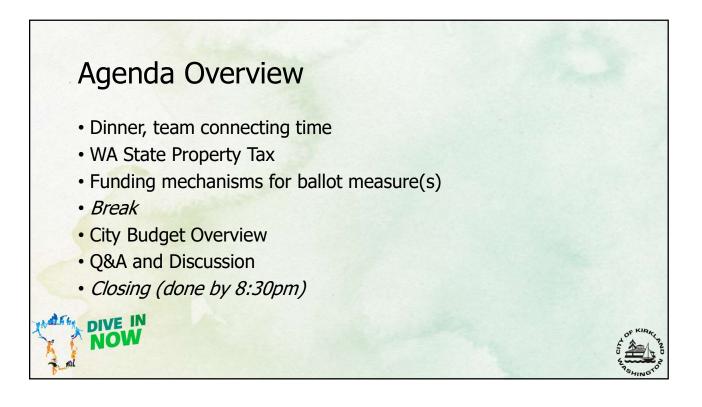


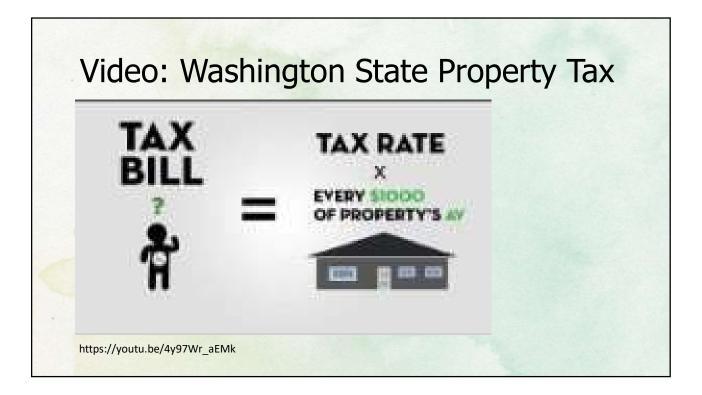
# Local Land Acknowledgement


DIVE IN

We acknowledge that the Southern Salish Sea region lies on the unceded and ancestral land of the Coast Salish peoples, the Duwamish, Muckleshoot, Puyallup, Skykomish, Snoqualmie, Snohomish, Suquamish and Tulalip tribes and other tribes of the Puget Sound Salish people, and that present-day City of Kirkland is in the traditional heartland of the Lake People and the River People. We honor with gratitude the land itself, the First People – who have reserved treaty rights and continue to live here since time immemorial – and their ancestral heritage.

PFEC	PFEC Stage	Date	Торіс	
Meeting	Building Blocks: Current operations & complexity;	9/15	Welcome, Teambuilding, Overview, Juanita Beach Park Tour	
Schedule		DUIIUIIIY DIOCKS.	9/29	Peter Kirk Park & Community Center Tour, PFEC Roadmap, Benefits of Parks & Recreation, Aquatics in Kirkland
			Parks & Rec 101: Current Operations & Future Possibilities: Maintenance Focus	
marks		10/27 Zoom	Facility Feasibility Study Update with Opsis Architecture	
	Building Blocks: PFEC input on feasibility		Parks & Rec 101: Current Operations & Future Possibilities: Recreation and Administration Focus	
Get	Deliberation & Decision Making	12/8	Kirkland Budget, Funding Mechanisms & Ballot Measure History	
			<b>Investment options (costing details)</b> to bring Kirkland community members Parks Services & Recreation Programs they want! & Project Selection Criteria	
GO!		1/9 or 1/21	Tour of City of Sammamish Community & Aquatic Center (2 options)	
DIVE IN NOW		1/26	Feasibility Study Results Project Selection and Funding Mechanism Conversation	
		2/9	Project Selection and Funding Mechanism Conversation	
		2/23	Final Recommendations for Council & Celebration	
and a	Council Presentation	3/7	Tentative date for PFEC to present recommendations to Council	







### PROPERTY TAX LEVY

- Washington's property tax system unique in the United States
  - "Budget-Based" property tax
  - Limits on Aggregate basis
  - Based on Uniform levy rate and Property's Assessed Valuation
  - Cities and other taxing districts establish the total dollar amount of property tax revenue for the upcoming year (subject to several restrictions)
  - Once the total dollar amount is established, the county assessor calculates the levy rate:
    - The rate that each property owner must pay
    - Levy Amount The Levy total amount that the agency receives
    - Levy Rate Amount individual property owner pays, dollar amount per \$1,000 of assessed valuation

#### PROPERTY TAX LEVY FORMULA

State law dictates the maximum allowable levy formula:

#### Current year's regular levy amount

- x Levy limit factor (lesser of 101% or 100% + inflation\*)
- + New construction levy (new assessed value at prior year's rate)
- + Prior year levy corrections added to next year's levy

#### = Maximum allowable regular levy amount for next year

\* Inflation is based on the Implicit Price Deflator (IPD), which is 6.46% for the 2023 tax year; thus, the levy limit factor equals 101%, which is less than 106.46%.

## 2023 KIRKLAND PROPERTY TAX LEVY 1% INCREASE

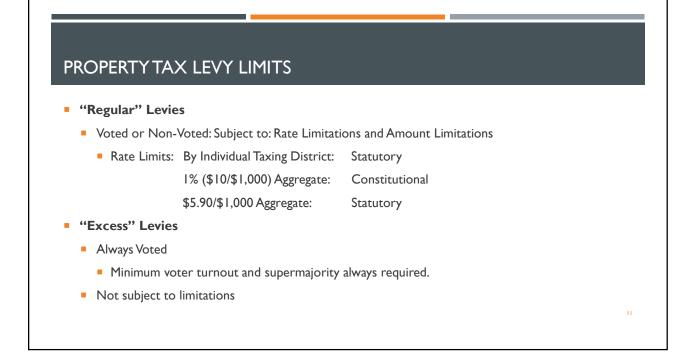
### 1% Increase (Regular Levy)

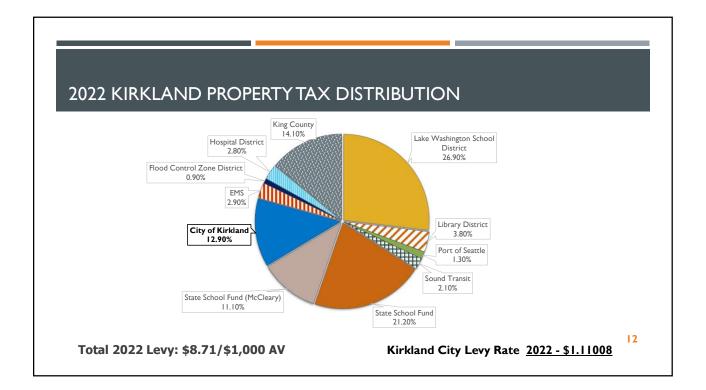
• \$41,098,407 with the assumed 1% optional levy increase for 2023

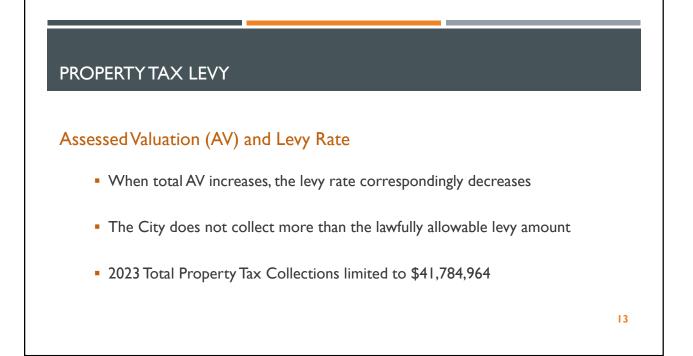
Budget Component	2022 Amount	1% Increase	2023 Amount
General Fund & Street Fund	25,024,442	250,244	25,274,686
2002 Parks Maintenance Levy	1,572,376	15,724	1,588,100
2012 Streets Levy	3,756,178	37,562	3,793,740
2012 Parks Levy	2,933,531	29,335	2,962,866
2020 Fire Prop 1	7,404,965	74,050	7,479,015
Total	40,691,492	406,915	41,098,407

6% limit would provide \$2,441,490. \$2.03 million greater than 1% limit

2023 CITY OF KIRKLAND PROPERTY TAX	K LEVY
Kirkland Total Property Tax Allow by Assessed Valuation Ris	•
Ordinance O-4827	Amount
2022 Regular Levy	40,691,492
Optional 1 percent Increase	406,915
New Construction	634,949
Other Adjustments	51,608
Total Regular Levy	41,784,964
Excess Levy	-
Total 2023 Final Levy	41,784,964

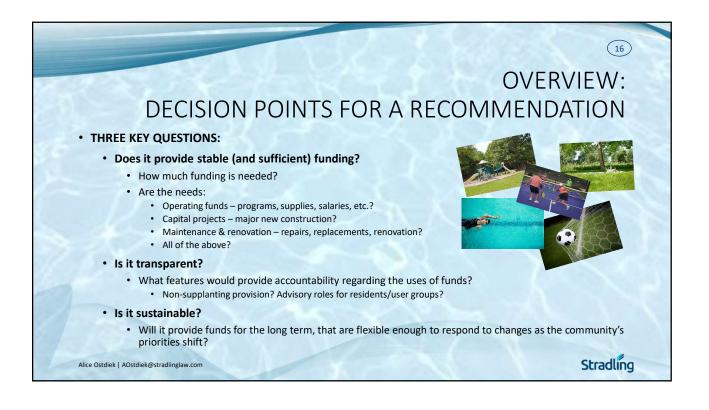


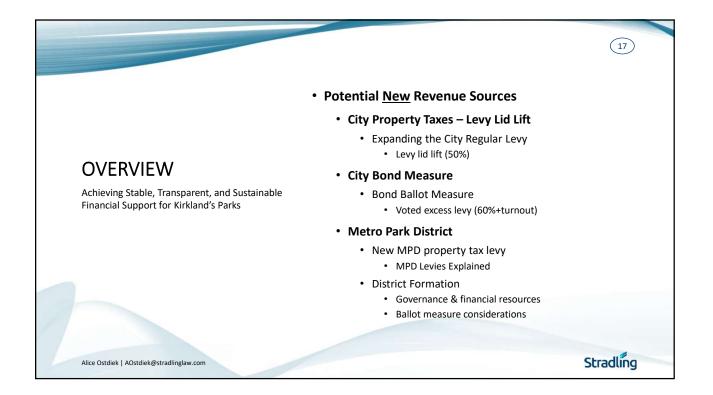




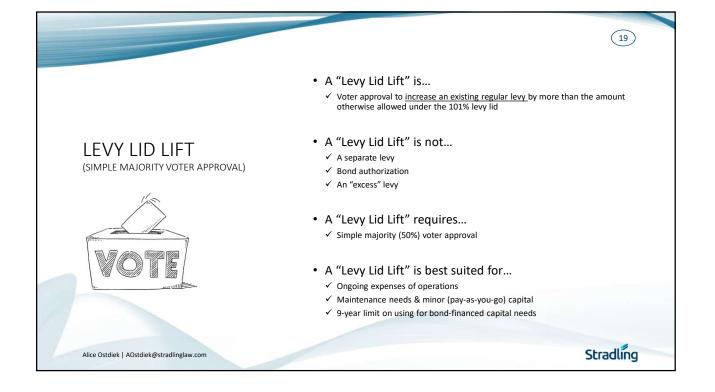




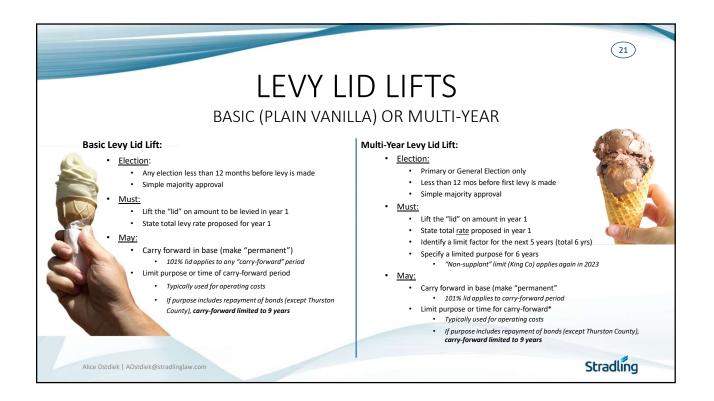


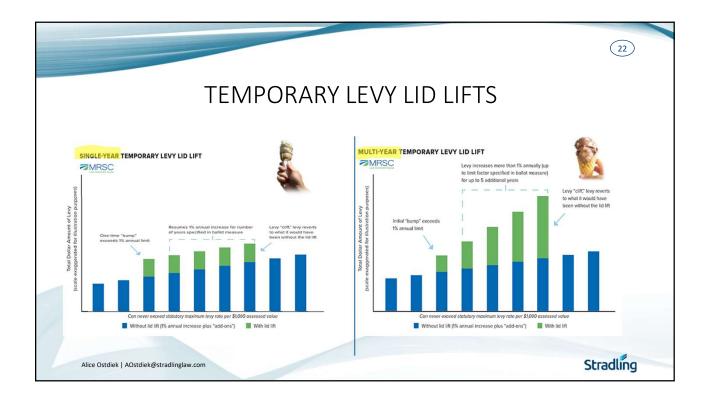


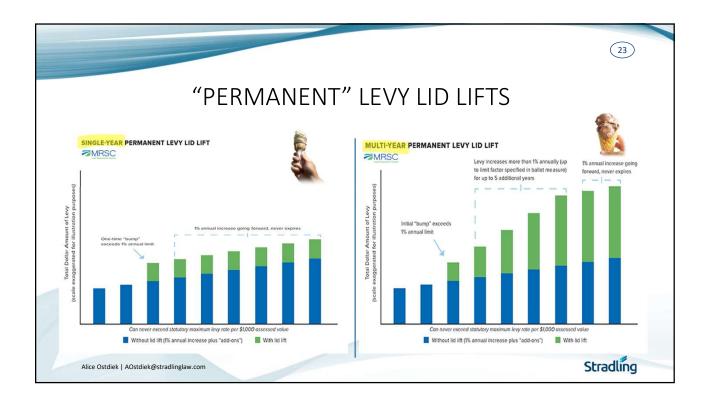


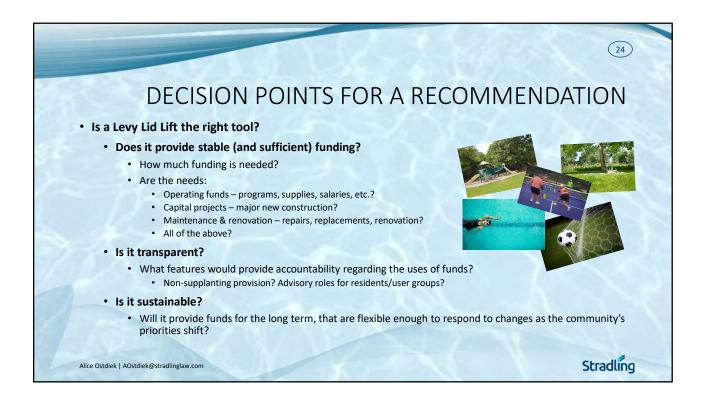


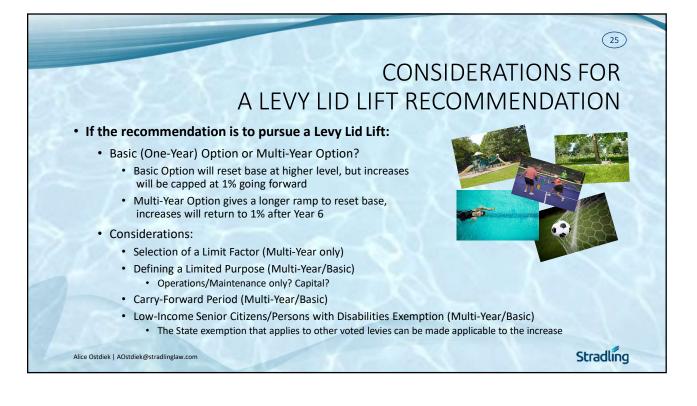
	(updated through December 2022)	d Lift Mechanisms:	Stradling Alice M. Ostdiek, AOstdiek@stradlinglaw.com
		"Basic" Option – ONE YEAR INCREASE (RCW 84.55.050(1))	"Multi-year" Option – INCREASE FOR UP TO SIX YEARS (RCW 84.55.050(2))
	Summary	The "Basic" option is voter authorization to increase the levy amount by more than would otherwise be allowed for <u>ONE YEAR</u> .	The "Multi-Year" option is voter authorization to increase levy amount by more than would otherwise be allowed in each year for up to SIX YEARS, for a specified purpose.
Basic (Plain Vanilla) Option		May use new levy to "reset" base. See "Carry Forward Options" below.	May use new levy to "reset" base. See "Carry Forward Options" below.
<ul> <li>Single Year Bump, 1% increases thereafter</li> </ul>	Elections	Any election date. Election must be held not more than 12 months before levy collection year.	Primary or general election date only. Election must be held not more than 12 months before first levy collection year.
<ul> <li>May "Carry Forward" to reset levy base</li> </ul>	Purpose Limitation	Optional. <u>May</u> be limited to specified purposes for a period of time If set forth in ballot proposition. • <i>If limited purpose includes repaying bonds, carry-forward</i> <i>expires after 9 years. (Except Thurston County.)</i>	Required. <u>Must</u> be restricted to specific purpose for the initial period of up to sky years, optional after that. • Non-supplanting restriction applies in King County (2023) <sup>1</sup> • f limited purpose includes paying debt service on bonds, carry-
Multi-Year Option	Expiration?	One-year initial bump. See "Carry Forward Options" below.	forward expires after 9 years. (Except Thurston County.) Year 1 initial bump plus "limit factor" increases for following 5 years. (Total 6 years.) See "Carry Forward Options" below.
• Multi-Year	Levy Year 1	Year 1: Ballot measure sets maximum levy rate for Year 1. Future Years: Unless carried forward, levy base for calculating	Year 1: Ballot measure sets maximum levy <i>rate</i> for Year 1. Years 2-6: "Limit Factor" stated in ballot measure sets the Highest
<ul> <li>Year 1 Bump (amount)</li> <li>Years 2-6 - Choose a Limit Factor</li> <li>May "Carry Forward" to reset levy</li> </ul>	Levy Years 2-6	Future rears of these software to Marka by explose to Carboaring Highest Lawful (vy (HLI) everts and is calculated as if the messure were never approved. See Carry-Forward Options, below.	Teen 2.g., "Link Yakon" status in usino measure sets the regimes Lawful Levy (HL) Intern 2-6. • Winf Earch rmay be any increment or variable index (e.g. CPI); med not be the same each year Future Years: Unless carried forward, levy base for calculating HLL reverts and is calculated as if the measure were never approved. See Carry-Grower Options, below.
base	Carry-Forward Options	"Carry Forward" – Optional after Year 1, only if stated in ballot title. • Allows levy base to reset based on Year 1 levy amount. • Statutory 1% (or IPD) limit on increases applies after Year 1. <u>Optional</u> : May restrict length of time or purpose for which the lid lift will be carried forward after Year I.	"Carry Forward" – Optional after Year 6, only if stated in ballot title. • "Carry Forward" allows base reset based on Year 6 (or final year), • Statutory 1% (or IPD) limit on increases applies after Year 6, <u>Optional</u> : May restrict length of time or purpose for which the lid lift will be carried forward after Year 6.

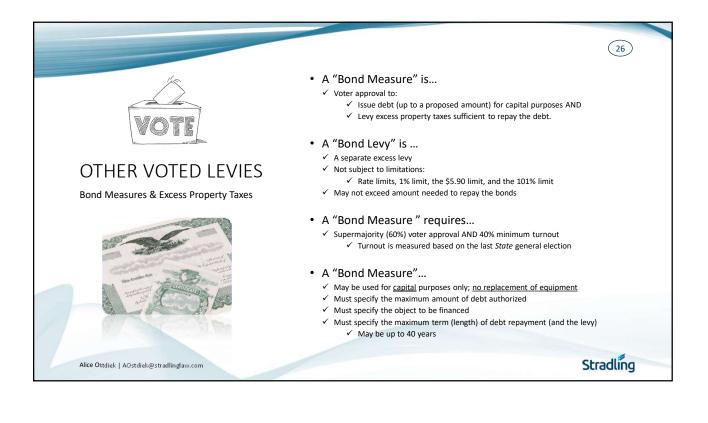


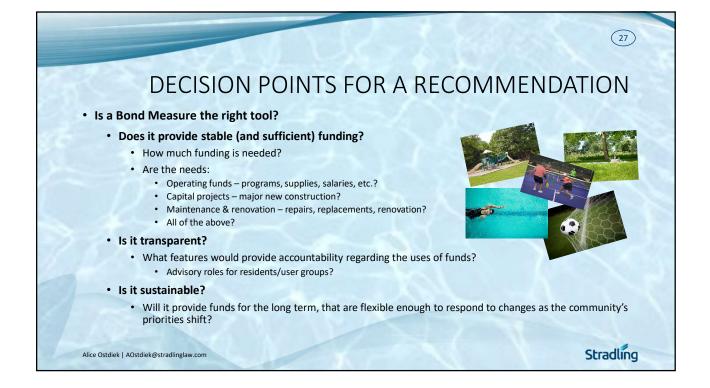


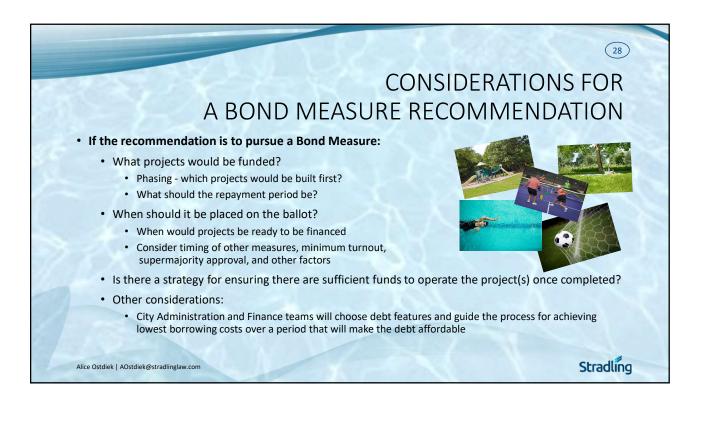








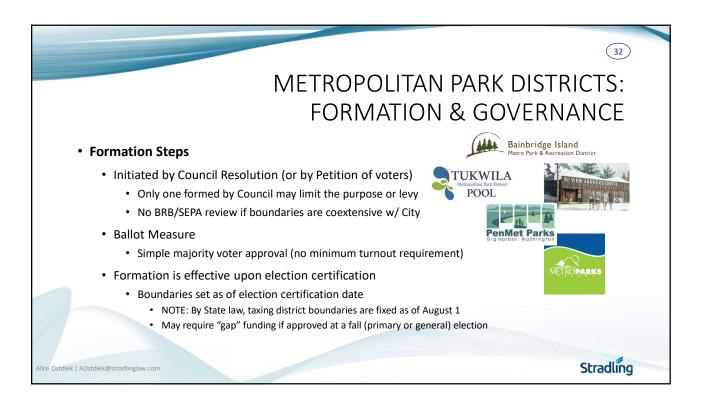


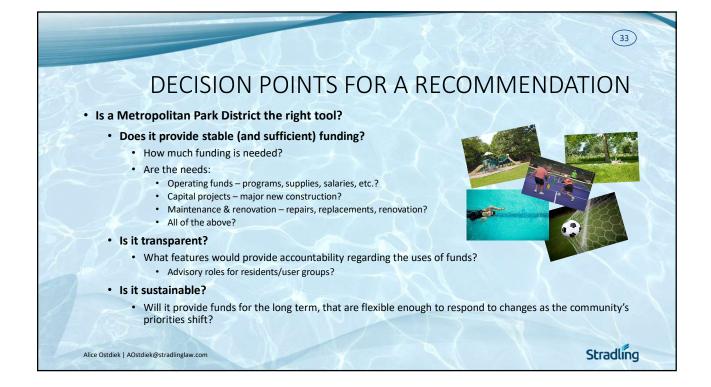




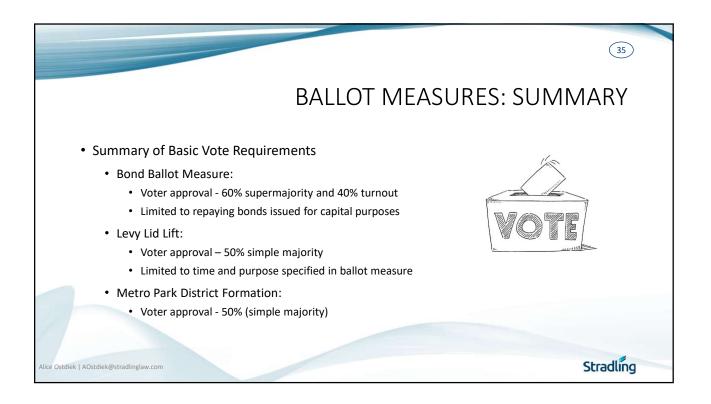




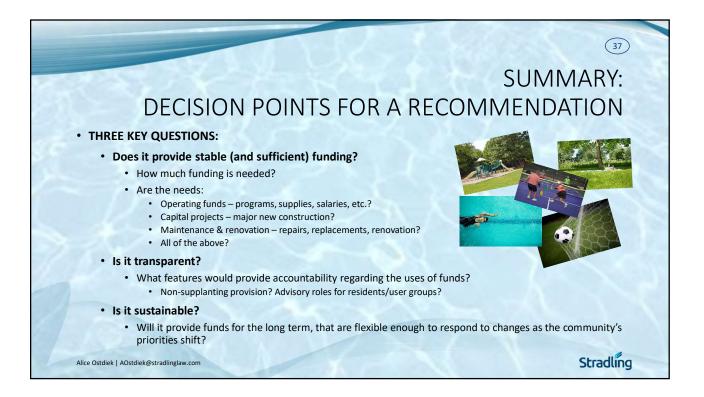









Name of District	Election Date	Boundaries	Governance
Bainbridge Island Metropolitan Park and Recreation District	Sept. 2004	Bainbridge Island	Elected board
Chuckanut Community Forest and Recreation District	Feb. 2013	Part of Bellingham	Elected board
Colfax Metropolitan Park District	Nov. 2016	Colfax	City council (ex officio)
Des Moines Pool Metropolitan Park District	Nov. 2009	Des Moines	Elected board
astmont Metro Parks and Recreation	May 2004	East Wenatchee and nearby unincorporated areas of Douglas County	Elected board
all City Metropolitan Park District	March 2009	Fall City area (unincorporated King County)	Elected board
Greater Clark Parks District	Feb. 2005	Vancouver unincorporated growth area (Clark County)	County council (ex officio)
Key Peninsula Metropolitan Park District	Feb. 2004	Key Peninsula (unincorporated Pierce County)	Elected board
Vetro Parks Tacoma	1907	Tacoma and nearby unincorporated Pierce County, including Browns Point & Dash Point	Elected board
Normandy Park Metropolitan Park District	Nov. 2009	Normandy Park	City council (ex officio)
Odessa Metropolitan Park District	Nov. 2020	Odessa School District within Lincoln County	Elected board
Olympia Metropolitan Park District	Nov. 2015	Olympia	City council (ex officio)
Peninsula Metropolitan Park District	May 2004	Unincorporated Pierce County near Gig Harbor	Elected board
Pullman Metropolitan Park District	Sept. 2002	Pullman	City council (ex officio)
Seattle Park District	Aug. 2014	Seattle	City council (ex officio)
Shelton Metropolitan Park District	April 2010	Shelton	City council (ex officio)
Si View Metropolitan Park District	Feb. 2003	North Bend and nearby unincorporated King County	Elected board
Stevenson Community Pool District	Feb. 2021	City of Stevenson and urban growth area	Elected board
Fukwila Pool Metropolitan Park District	April 2011	Tukwila	Elected board
Fumwater Metropolitan Park District	Nov. 2018	Tumwater	City council (ex officio)
/illage Green Metropolitan Park District	Aug. 2008	Kingston area (unincorporated Kitsap County)	Elected board
Nhite Salmon Valley Pool Metropolitan Park District	Nov. 2018	Bingen-White Salmon	Elected board
Villiam Shore Memorial Pool Park District	May 2009	Port Angeles School District No. 121 (City of Port Angeles and part of unincorporated Clallam County)	2 county commissioners, 2 city councilmembers, 1 resident elected by the board



## Recent Local Levy & Bond Ballot Measures

					Voter		
Ballot Measure	On the Ballot	Type	Amount	Years Obligated	Approved ?	Yes	No
Maple Valley: General Obligation Bonds Park and Recreation Facility Improvements	2016 April	Bond	\$0.54	20	_	36.97%	
Bellevue: Neighborhood Safety, Connectivity, and Congestion	2016 Nov	Levy	\$0.15	20	Yes	54.13%	45.87%
Bellevue: Fire Facilities	2016 Nov	Bond	\$0.13	20	Yes	56.98%	43.02%
Bothell: Transportation, Street Maintenance	2016 Nov	Levy	\$0.50	9	Yes	54.12%	45.88%
Duvall: Parks, Recreation, Other	2016 Nov	Levy	\$0.33	9	Yes	50.99%	49.01%
Maple Valley: General Obligation Bonds Park and Recreation Facility Improvements	2017 Feb	Bond	\$0.35	20	No	52.76%	47.24%
Bothell: Safe & Secure Capital Bond	2018 Nov	Bond	\$0.26	20	Yes	64.97%	35.03%
Bothell: Safe & Secure Levy	2018 Nov	Levy	\$0.44	12	Yes	61.24%	38.76%
Mercer Island: Levy Lid Lift for Public Safety, Youth, Family & Senior Services, and Parks & Recreation	2018 Nov	Levy	\$0.24	Permanent	No	42.51%	57.49%
Shoreline: Aquatic, Recreation and Community Center and Parks and Recreation Improvements	2019 Nov	Bond	\$0.51	20	No	54.01%	45.99%
KIRKLAND: Fire and EMS	2020 Nov	Levy	\$0.24	Permanent	Yes	71.28%	28.72%
Si View Metropolitan Park District: Levy Lid Lift for Parks and Recreation Services and Operations	2020 Nov	Levy	\$0.07	Permanent	Yes	53.97%	46.03%
Si View Metropolitan Park District: New Aquatic Center Bond	2020 Nov	Bond	\$0.22	30	No	56.29%	43.71%
Lake Forest Park: Walkways, Safe Connections, Parks, and Recreation	2021 Nov	Levy	\$1.57	Permanent	No	34.91%	65.09%
Shoreline: Park Improvements and Park Land Acquisition	2022 Feb	Bond	\$0.20	20	Yes	69.97%	30.03%
Si View Metropolitan Park District: New Aquatic Center Bond	2022 Aug	Bond	\$0.195	30	No	57.87%	42.13%
Bellevue: Parks and Open Space	2022 Nov	Levy	\$0.20	9	Yes	55.21%	44.79%
Mercer Island: Park Operations and Maintenance	2022 Nov	Levy	\$0.096	15	Yes	64.27%	35.73%
Redmond: Public Safety	2022 Nov	Levy	\$0.366	permanent	No	47.08%	52.92%

"Amount" based on first year measure rate in cents per \$1,000 Assessed Value Levy measures need 50%+ yes votes to pass. Bond measures need 60%+ yes votes to pass. Green cells in "Yes": measure received 50%+ of votes



# City of Kirkland Budget Overview

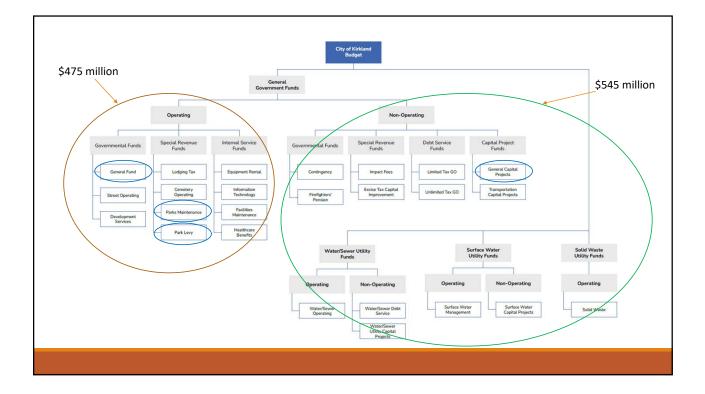
PARKS FUNDING EXPLORATORY COMMITTEE (PFEC) MEETING DECEMBER 08, 2022

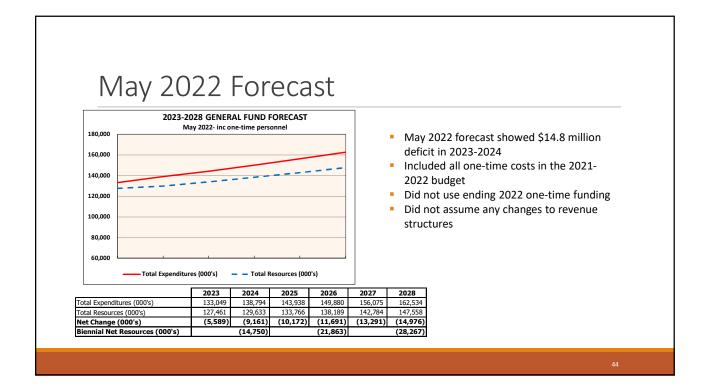
# Key Information

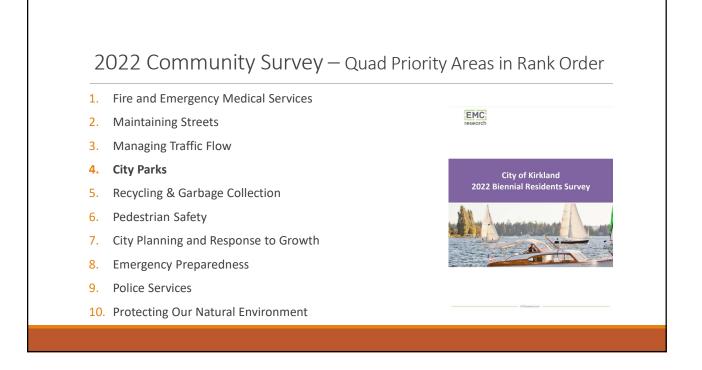
- 1. Total 2023-2024 Budget \$1.02 billion (\$574 million in new revenues across all funds)
- 2. 2023 2024 General Fund \$294 million,
- 3. Use example levy amount for comparison

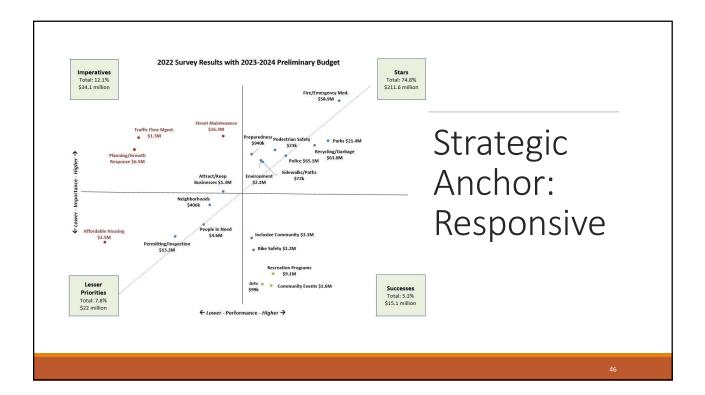
Category		Amount	Cents per \$1,000		
Total Levy (per thousand)	\$	0.30			
Average annual cost for					
median homeowner	\$	272			
Aggregate Annual Amount	\$	11,500,000			
Capital Projects*	\$	9,500,000	\$	0.25	
Operating Costs	\$	2,000,000	\$	0.05	

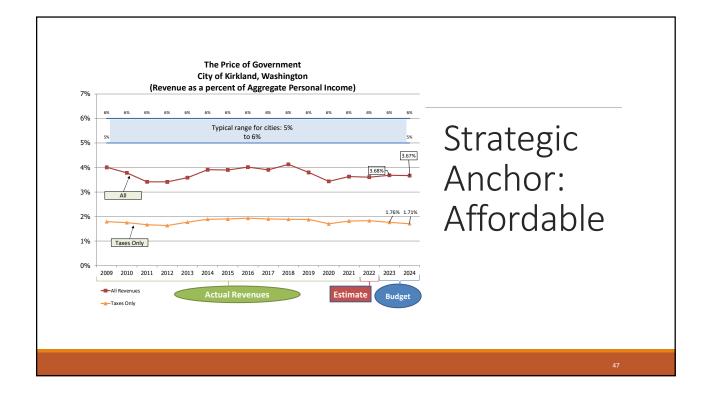
\*would support \$125 million debt issuance

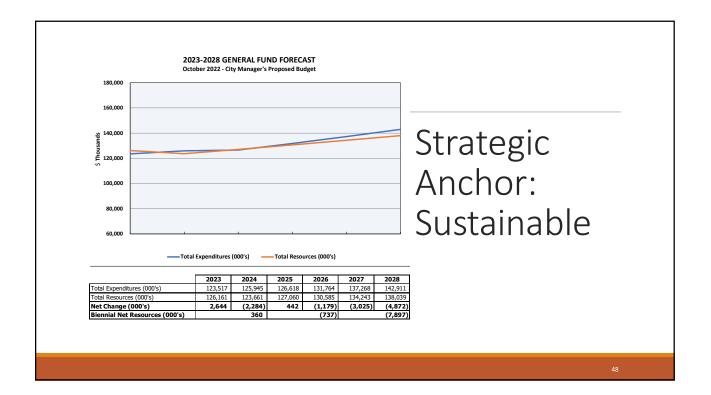












	2023-2024
	Preliminary
Department	Budget
Police	69,327,726
Fire	60,348,769
Parks and Community Services	24,757,404
Public Works	15,509,308
Finance and Administration	15,466,754
City Manager	6,660,131
Municipal Court	6,268,484
Human Resources	4,213,992
City Attorney	2,873,453
City Council	1,165,843
Non-Departmental & Reserves	87,582,002
Total General Fund Base Budget	294,173,866

## General Fund by Department

•Around 50% of the General Fund is used for Public Safety

•Parks and Public Works are approximately 15% of the General Fund combined – both departments have non-General Fund activity

•Reserves and non-departmental includes policy reserves, departmental reserves, transfers to capital and debt payments

# Estimated Annual Debt Service Through Bond Measure

• Example levy of \$0.30 per \$1,000 of assessed valuation would generate approximately \$11.5 million.

Category		Amount	Cents per \$1,000		
Total Levy (per thousand)	\$	0.30			
Average annual cost for					
median homeowner	\$	272			
Aggregate Annual Amount	\$	11,500,000			
Capital Projects*	\$	9,500,000	\$ 0.25		
Operating Costs	\$	2,000,000	\$ 0.05		

\*would support \$125 million debt issuance

•That would be equivalent to the following percentages of General Fund departments

				% of Support
Levy	% of General Fund	% of Police	% of Parks	Departments
\$11.5 million total	8%	33%	93%	63%
\$2 million annual operating	2%	6%	16%	11%
\$9.5 million capital	6%	27%	77%	52%

