

**Chris Mefford** 

### Kirkland Business Roundtable

April 11, 2018

#### **Contents**

#### Content

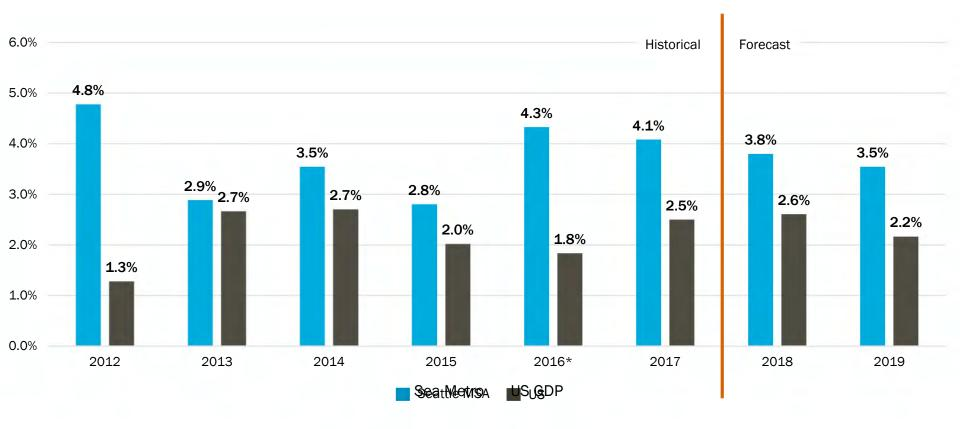
- Productivity & Revenues
- Exports
- Jobs
- Creative Economy
- Population

# What does growth look like in the next few years?

- Jobs in demand and why
- Regional strengths, challenges, and opportunities

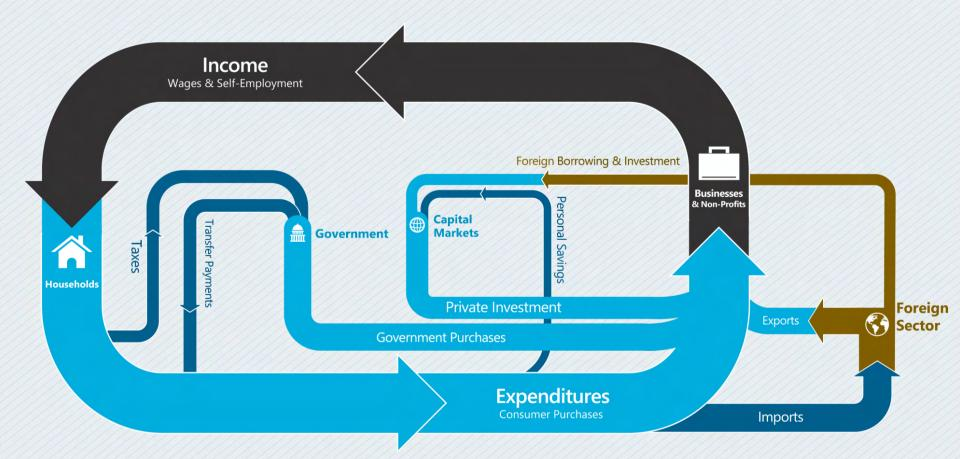
## **Productivity & Revenues**

#### **Productivity: Gross Domestic Product**



## **Exports**

#### **Circular Flows of the Economy**



#### **Total Washington Exports by Commodity or Merchandise**



AEROSPACE \$42.3 BILLION



ELECTRONICS
Sound Equimpent, TV Equipment, Parts, Etc.
\$2.7 BILLION



\$1.4 BILLION



SEEDS SILLION



MINERAL FUELS, OIL \$2.3 BILLION



WOOD & Articles of Wood, Wood Charcoal \$1.3 BILLION



\$4.2 BILLION



OPTIC Photo, Medical or Surgical Instruments, Etc. \$2.0BILLION



\$11.6 BILLION



PARTS
Nuclear Reactors, Boilers, Machinery, Etc.

\$2.8 BILLION



VEHICLES & Parts, Except Railway or Tramway \$1.4 BILLION



TOTAL, ALL EXPORTS \$77.0 BILLION

#### **Washington Aerospace Exports**





Source: U.S. Census Bureau, 2018.

#### **Washington Non-Aerospace Exports**



Source: U.S. Census Bureau, 2018.

#### Merchandise and Commodities: Washington Exports

Non Aerospace, 2002-2022



### **Jobs**

#### **Major Industries in Washington**

**4,326,400** Total Jobs

### **RETAIL &** WHOLESALE



615,900

### **HEALTHCARE**



523,700

RECREATION, **ACCOMMODATION** & FOOD SERVICES



499,800

FINANCE, INSURANCE & REAL ESTATE (FIRE) 368,100



**OTHER SERVICES** 



350,000

**EDUCATION** 



330,900

GOVERNMENT



312,700

**PROFESSIONAL BUSINESS SERVICES** 

269,800

NATURAL

**RESOURCES &** 

**AGRICULTURE** 



232,600



225,600



**OTHER** 

MANUFACTURING 165,800

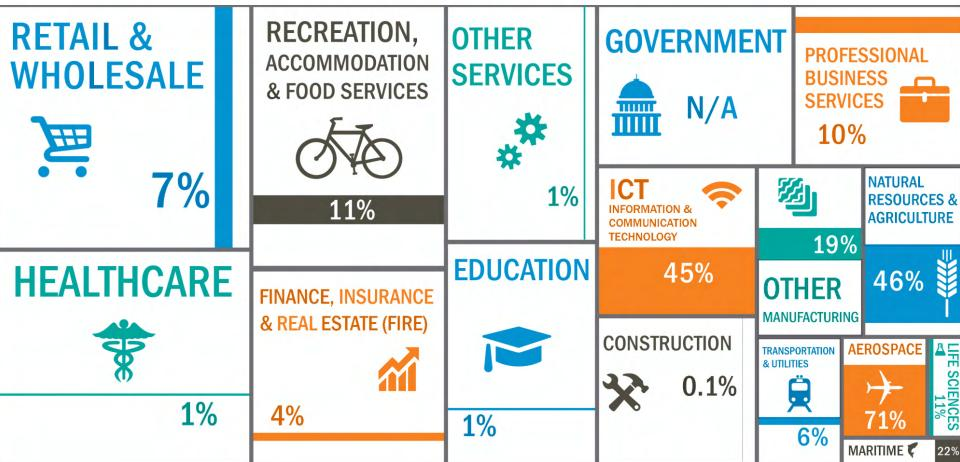


104,000

MARITIME 72,300

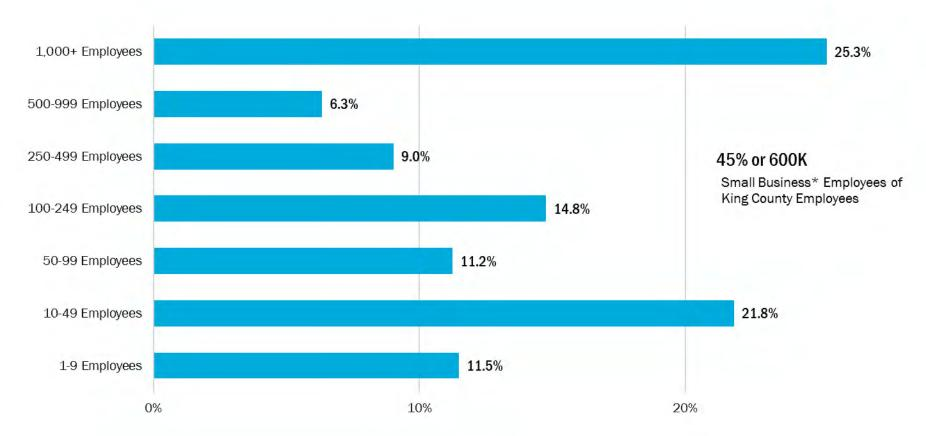
#### **Major Industries in Washington**

Percent of Export Jobs by Industry



#### **King County Employment by Establishment Size**

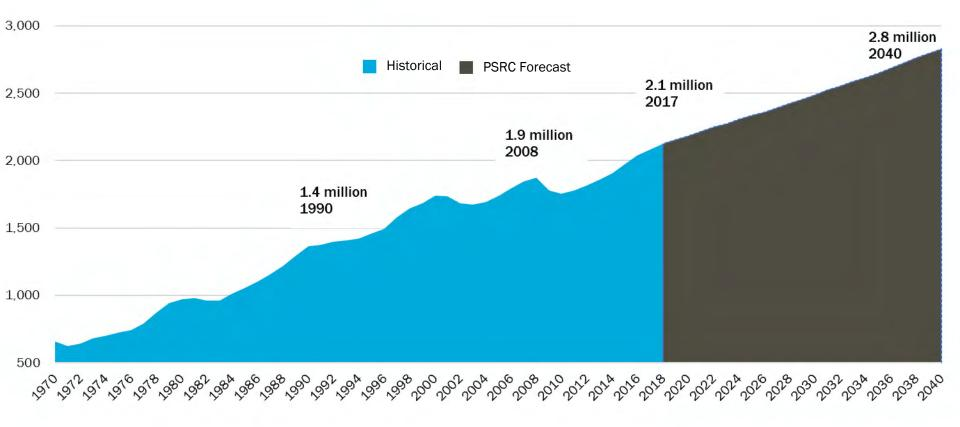
2017



Sources: QCEW, Washington State Employment Security Department, 2018. Note: Small Businesses are defined as firms employing fewer than 100 employees.

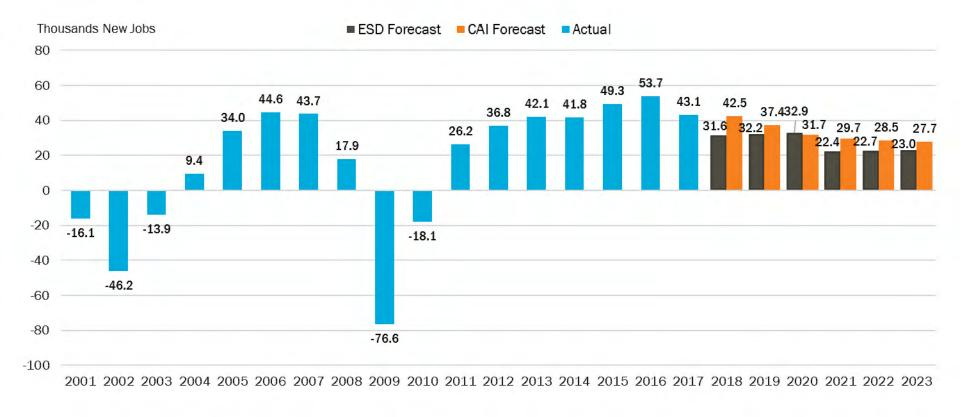
#### **Jobs (Central Puget Sound Region)**

1970-2040

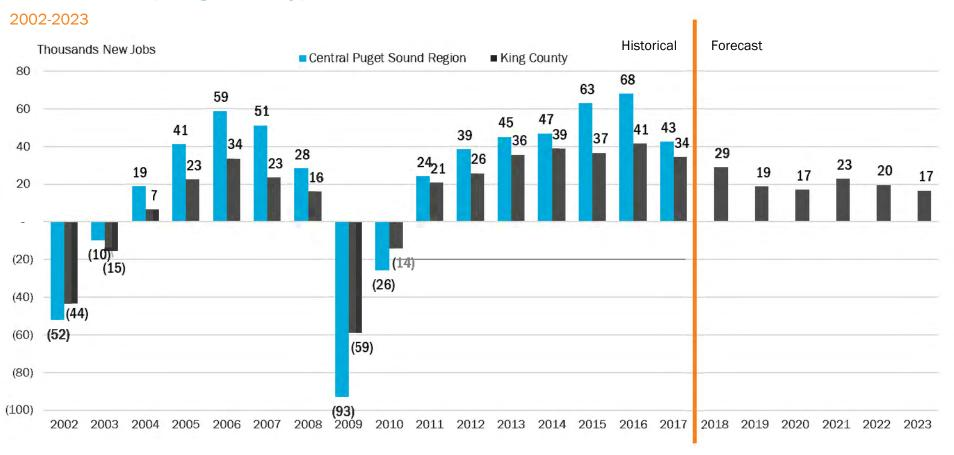


#### **Jobs (Seattle-Bellevue-Everett)**

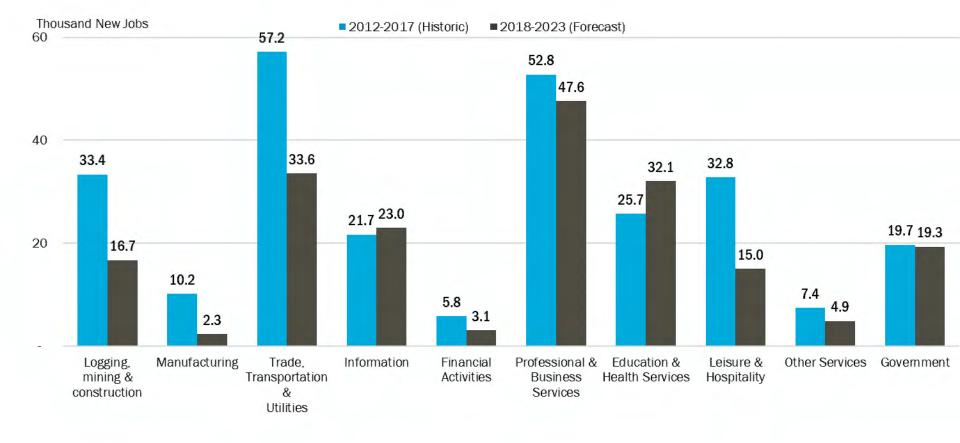
2001-2023



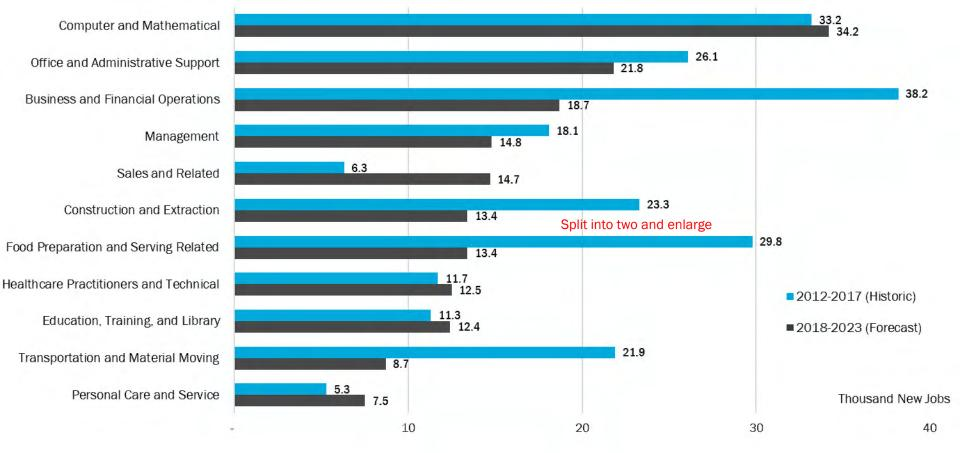
#### **Job Growth (King County)**



#### Jobs by Industry (Seattle-Bellevue-Everett)

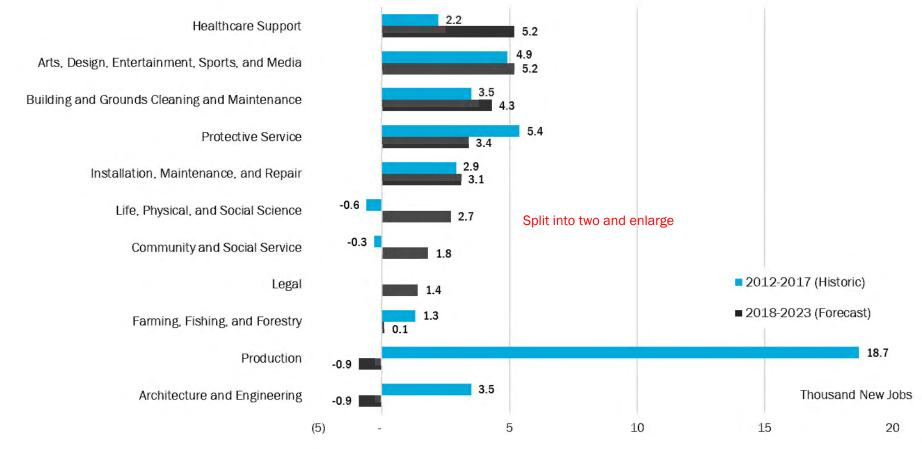


#### **Jobs by Occupations (Seattle-Bellevue-Everett)**



Sources: Washington State Employment Security Department; Bureau of Labor Statistics; 2012-2023

#### **Jobs by Occupations (Seattle-Bellevue-Everett)**



## **Creative Economy**

#### **Creative Economy of King County**



**PROFESSIONAL BUSINESS SERVICES** 15,300 **OTHER SERVICES** 6,900

7,100

RECREATION.

ACCOMMODATION

& FOOD SERVICES

LIFE **SCIENCES** 4,500 **GOVERNMENT a** 2,800



**EDUCATION** 





1,900









**120,400** Total Creative Economy Jobs

#### **Creative Economy Industries and Jobs, King County**



#### **Creative Industries**

- Advertising
- Architectural and related
- Culture and heritage, including libraries
- Design
- Film, video and sound
- Independent artists
- Internet broadcasting and publishing
- Music production, distribution and sales
- Performing arts and entertainment
- Printing and publishing
- Television and radio



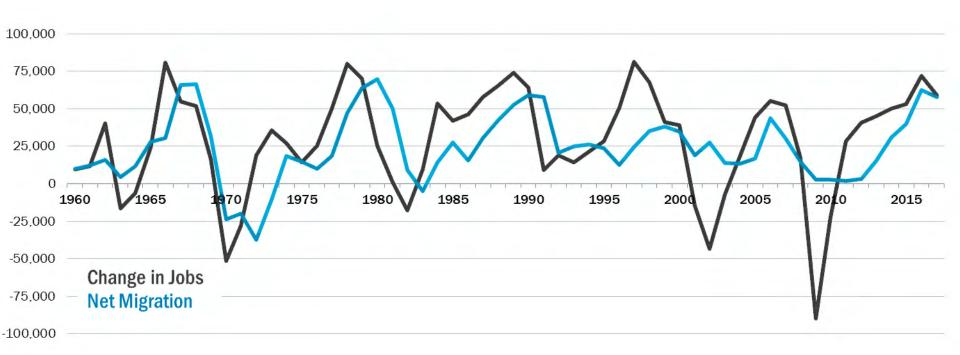
#### **Creative Jobs**

- Actors
- Architects (including landscape)
- Art directors
- Choreographers
- · Commercial and industrial designers
- Craft artists
- Fashion designers
- Fine artists
- Graphic designers
- Interior designers
- Multi-media artists and animators
- Music directors and composers
- Producers and directors
- Set and exhibit designers
- Writers and authors

### **Population & Growth**

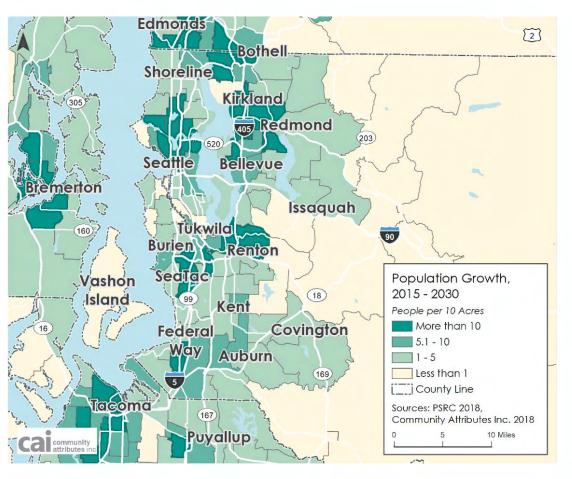
#### **Jobs and People**

Change in Jobs & Net Migration, Central Puget Sound Region

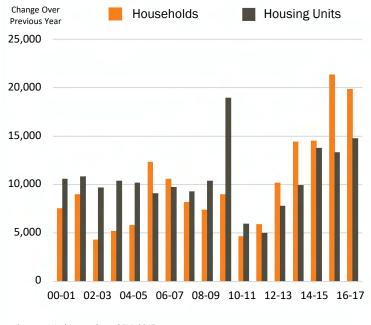


Source: Office of Financial Management, 2018.

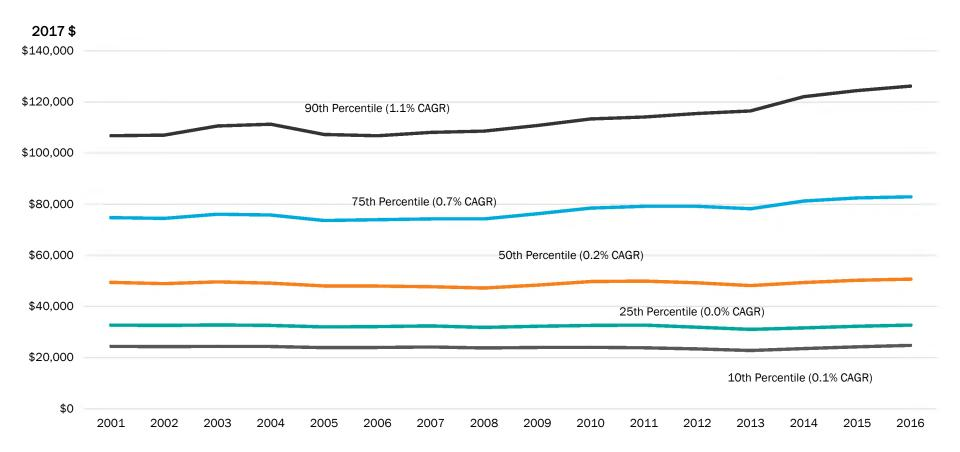
#### **Population Growth & Housing Unit Change**



### King County Annual Households & Housing Unit Change, 2000-2017

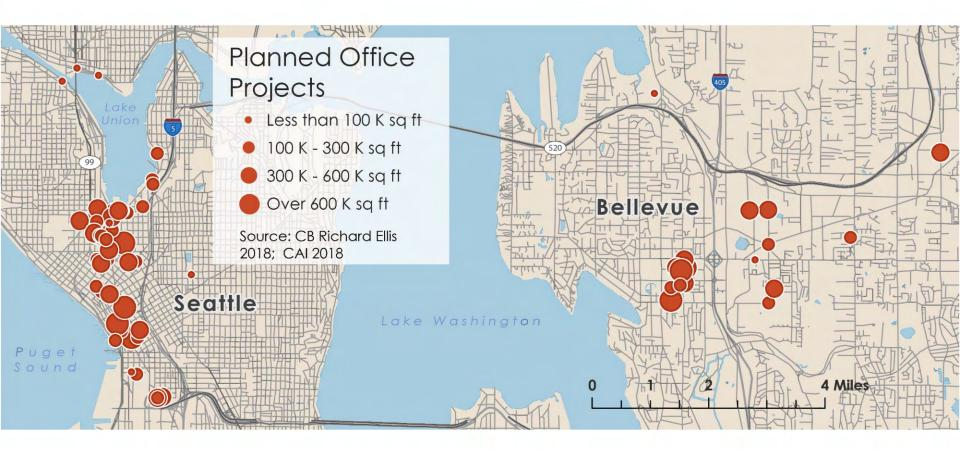


#### Wages & Incomes (Seattle-Bellevue-Everett)



Sources: Bureau of Labor Statistics, OES, 2018.

#### Planned Office Projects, Seattle and Bellevue

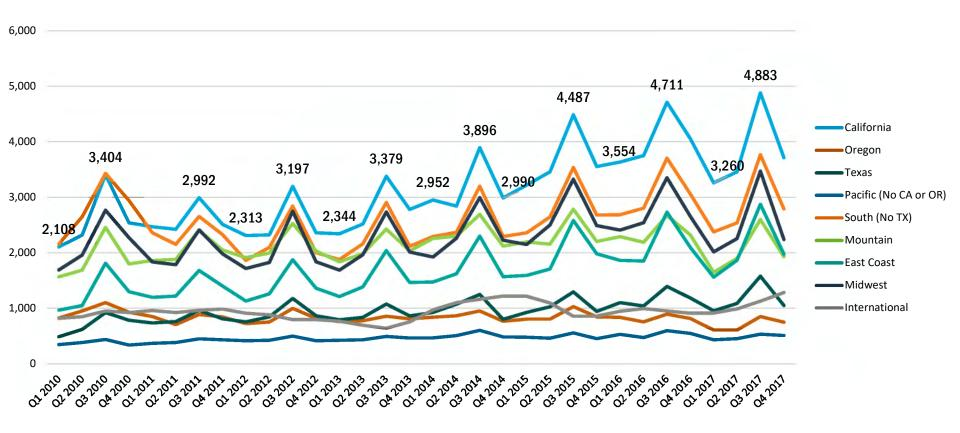


#### **Migrations to King County**

By Origin of Newly Issued King County Driver's Licenses, 2017



#### Origin of Newly Issued King County Driver's Licenses



Source: DOL WA 2018

30

### Regional Strengths, Challenges & Opportunities

#### **Economic Growth Pyramid**

TRADE SHOWS

Branding,
Marketing, Promotion
SITE SELECTION SUPPORT

Help Grow, Recruit Businesses

Permitting,
Business Support

Workforce Supports

**Entrepreneurial Support** 

Higher Education BUSINESS CLIMATE

Retain & Sustain Businesses, Entrepreneurs

BASIC NEEDS Housing Public Safety

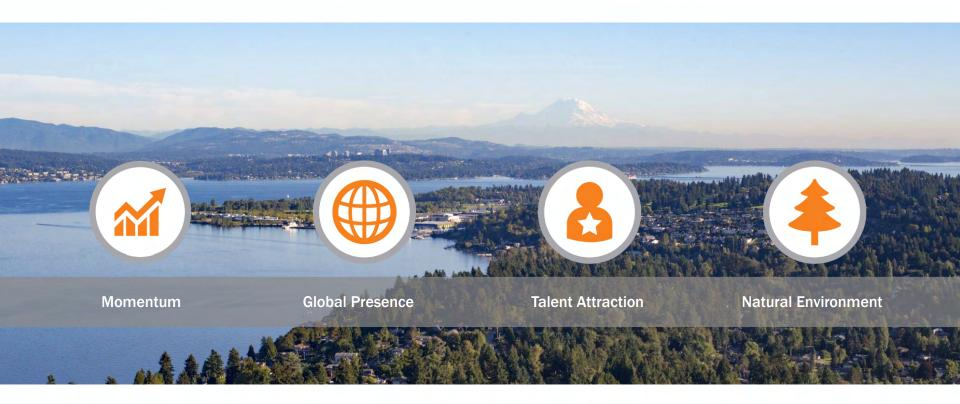
PUBLIC HEALTH TRANSPORTATION

Parks & Trails VIBRANT NEIGHBORHOODS

Schools & Early Childhood CULTURAL ASSETS

Provide Livable Communities

#### **Strengths**



#### **Challenges**



#### **Opportunities**



## Thank you