

BIKE SHARE PILOT PROGRAM

Kirkland Civic Engagement: October 6, 2018 thru January 18, 2019

Problem Statement

Bike share bikes are showing up in Kirkland. How should the City respond to the introduction of bike share on the Eastside?





Neighboring Cities






Why try bike share in Kirkland?

- Very difficult to widen roads for more cars
- Bikes take cars off the road
- Bike share is already on the Eastside









Policy Guidance: Transportation Master Plan

Action T-2.4.3:

Work with bike share providers to create regulations that facilitate bike share such as making stations easy to site and operationally sound.



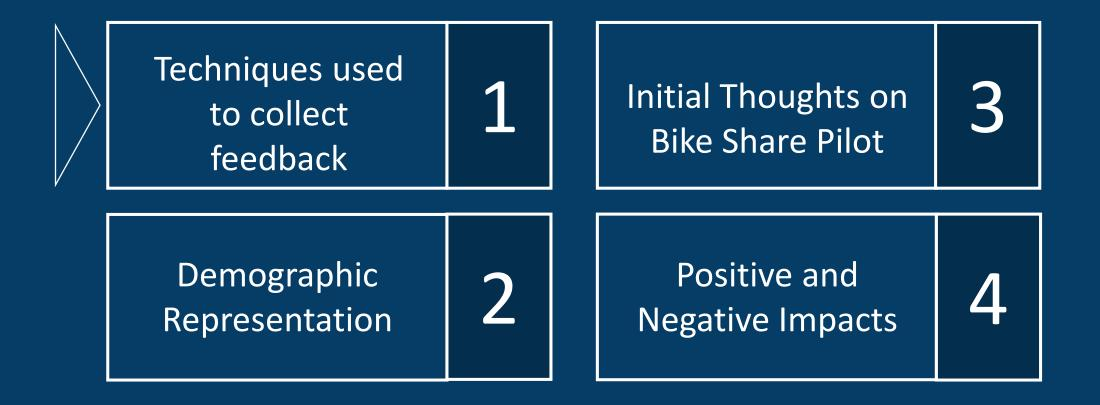


Policy Guidance: Council Goals

Balanced Transportation: Reduce reliance on single occupancy vehicles and improve connectivity and multi-modal mobility in Kirkland in ways that maintain and enhance travel times, safety, health and transportation choices.



Tonight's update





Techniques used to collect feedback

EVENTS	Quantity	Attendance	Surveys
Neighborhood Association Meetings	11	226	127
Highlands, Moss Bay, Juanita, S. Rose Hill / Bridle Trails, Central Houghton,			
N. Rose Hill, Everest, Lakeview, Norkirk, Evergreen Hill, Market			
Community Event Booth Experiences	3	651	128
Turkey Trot, Winterfest, Google Lights**			
Interest Group Meetings	6	83	41
Downtown Merchants Meeting, Totem Lake Conversations, Tourism			
Development Committee, School Pool Info Meeting, Kirkland Youth Council,			
Business Roundtable			
Community Meetings at City Hall	2	29	20
October 6, December 6			
SUBTOTAL	22	989	316



Techniques used to collect feedback

DIGITAL OUTREACH	Quantity	Views	Surveys
Partner Email Promotion Kirkland Green Trip, Neighborhood Leaders email, Cascade Bicycle Club, CTR Employees / TMP	4		219
Facebook Posts	16	20,388	
Twitter Tweets	15	16,777	45
Landing Webpage (www.kirklandwa.gov/bikesharepilot)	1	384	339
City Newsletter Articles	12	12,671	339
Video posted on YouTube and Facebook	2	362	N/A
SUBTOTAL	50	50,582	603

Tonight's update

Techniques used Initial Thoughts on to collect Bike Share Pilot feedback Positive and Demographic **Negative Impacts** Representation

Demographic Representation

Neighborhood	City Estimate	Survey
North Kirkland	56.2%	37.9%
Central Kirkland	19.5%	31.4%
South Kirkland	24.3%	30.6%
Live outside Kirkland		(12.3%)

Housing

Own	63.9%	79.7%
Rent	36.1 %	20.2%

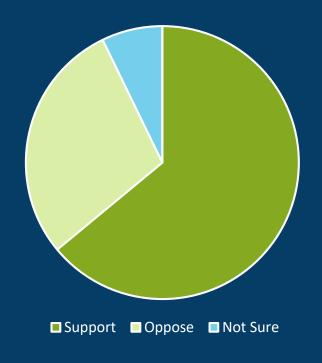
Tonight's update

Techniques used Initial Thoughts on to collect Bike Share Pilot feedback Positive and Demographic **Negative Impacts** Representation

Initial Thoughts on Bike Share Pilot

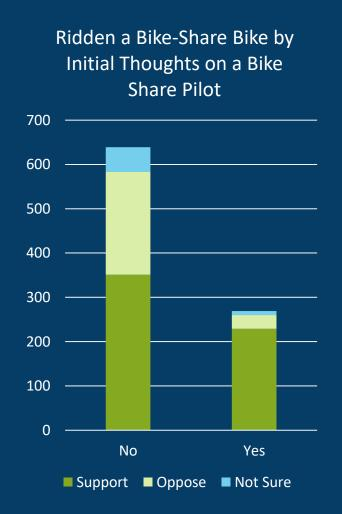
Initial Thoughts on a Bike Share Pilot — Overall Response

What are your initial thoughts on regulating bike share to operate in Kirkland for a one-year pilot?	Support	584 64.0%
	Oppose	263 28.8%
	Not sure	66 7.2%
Total		913 100%



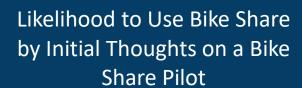


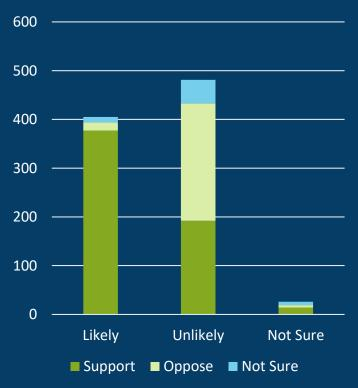
Cross Tabulation: Ridden a Bike-Share Bike by Initial Thoughts on a Bike Share Pilot		Initial T	Total		
		Support	Oppose	Not sure	
Have you ridden a bike-	No	351	232	56	639
share bike locally or		54.9%	36.3%	8.8%	70.4%
somewhere else?	Yes	229	31	9	269
		85.1%	11.5%	3.3%	29.6%





Cross Tabulation: Likelihood to Use Bike Share by Initial Thoughts on a Bike Share Pilot		Initial T	Total		
		Support	Oppose	Not sure	
If Kirkland permits a one-year bike share pilot, how likely is it	Very or somewhat likely	377 93.1%	17 4.2%	11 2.7%	405 44.4%
you or someone in your household would use bike share in Kirkland?	Very or somewhat unlikely, or wouldn't	192 39.9%	241 50.1%	48 10.0%	481 52.7%
Share in Kirkiana.	Not sure	14 53.9%	5 19.3%	7 26.9%	26 2.9%



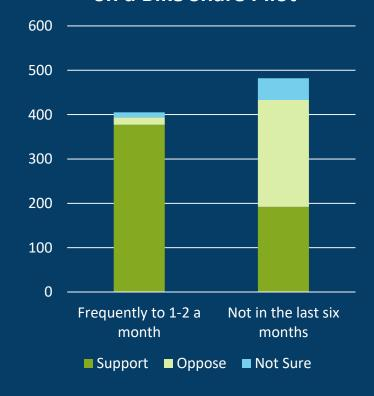




Initial Thoughts on Bike Share Pilot

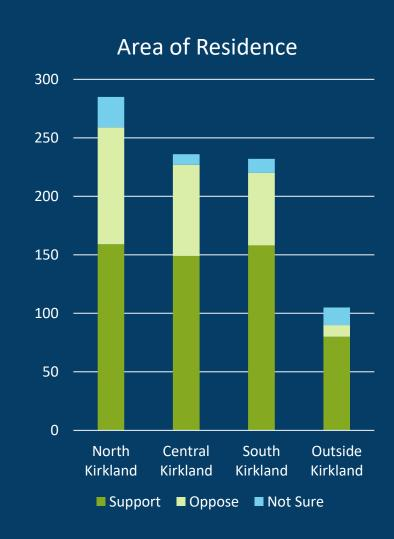
Cross Tabulation: Ridden a Bike in Last Six Months by Initial Thoughts on a Bike Share Pilot		Initial T	Total		
		Support	Oppose	Not sure	
In the last six months, about how many times	Frequently, Sometimes, or Once or Twice	402 71.4%	126 22.4%	35 6.2%	563 61.8%
have you ridden a bike?	Have not ridden a bike in the last six months	180 51.7%	137 39.4%	31 8.9%	348 38.2%

Ridden a Bike in Last Six Months by Initial Thoughts on a Bike Share Pilot

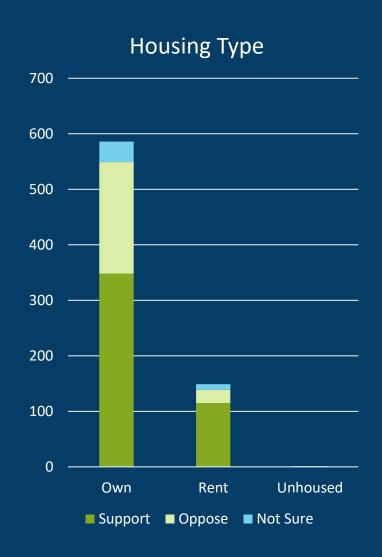




Cross Tabulation: Area of Residence by Initial Thoughts on a Bike Share Pilot		Initial Th S	Total		
		Support	Oppose	Not sure	
In which part of	North Kirkland (Finn Hill, Juanita, Kingsgate, Totem Lake)	159 55.8%	100 35.1%	26 9.1%	285 33.2%
you reside?	Central Kirkland (Market, Norkirk, Highlands, North Rose Hill)	149 63.1%	78 33.1%	9 3.8%	236 27.5%
	South Kirkland (Moss Bay, Everest, S. Rose Hill, Lakeview, Central Houghton, Bridle Trails)	158 68.1%	62 26.7%	12 5.2%	232 27.0%
	I live outside of Kirkland	80 76.2%	10 9.5%	15 14.3%	105 12.2%

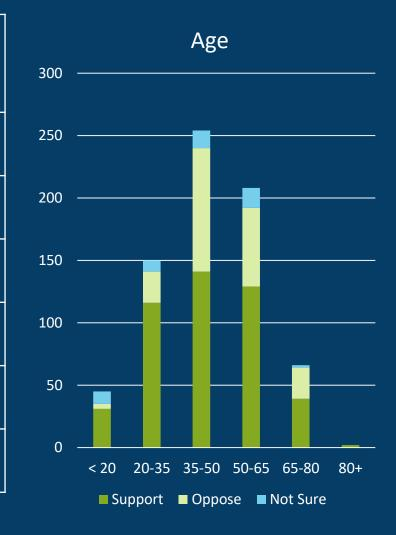


Cross Tabulation: Housing Type by Initial Thoughts on a Bike Share Pilot		Initial [·]	Total		
		Support	Oppose	Not sure	
housing	Own	348 59.4%	201 34.3%	37 6.3%	586 79.7%
	Rent	115 77.2%	24 16.1%	10 6.7%	149 20.3%
	Unhoused	0 0.0%	1 100.0%	0 0.0%	1 0.1%





Cross Tabulation: Age by Initial Thoughts on a Bike Share Pilot		Initial Thou	Total		
		Support	Oppose	Not sure	
What is your age?	Under 20	31 68.9%	4 8.9%	10 22.2%	45 6.2%
	20-35	116 77.3%	25 16.7%	9 6.0%	150 20.7%
	35-50	141 55.5%	99 39.0%	14 5.5%	254 35.0%
	50-65	129 62.0%	63 30.3%	16 7.7%	208 28.7%
	65-80	39 59.1%	25 37.9%	2 3.0%	66 9.1%
	80+	2 100.0%	0 0.0%	0 0.0%	2 0.3%



Tonight's update

Techniques used to collect feedback

1

Initial Thoughts on Bike Share Pilot

3

Demographic Representation

2

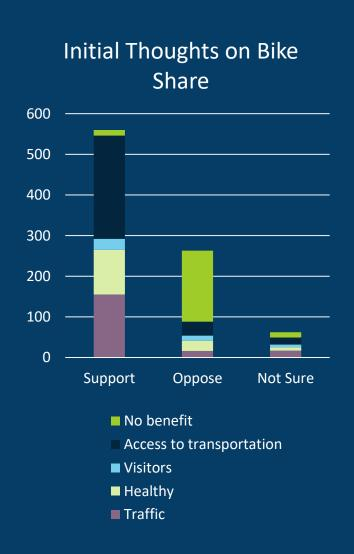
Positive and Negative Impacts

4



Positive and Negative Impact

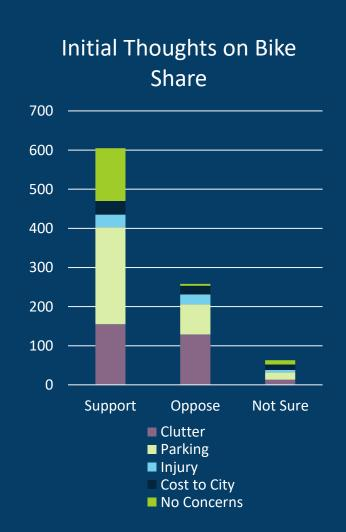
Cross Tabulation:			Potential	Positive Im	pact		
Initial Thoughts on a Bike Share Pilot by Potential Positive Impact		Reduces car traffic	Promotes healthy behavior	Creates better experiences for visitors	Provides easier access for more transp. options	I see no significant benefits	Total
initial thoughts on regulating bike share to operate in	Support	155 27.7%	110 19.6%	27 4.8%	254 45.4%	14 2.5%	560 63.3%
	Oppose	16 6.1%	25 9.5%	13 4.9%	34 12.9%	175 66.5%	263 29.7%
	Not sure	17 27.4%	8 12.9%	7 11.3%	17 27.4%	13 21.0%	62 7.0%
Total		188 21.2%	143 16.2%	47 5.3%	305 34.5%	202 22.8%	885 100.0%





Positive and Negative Impact

Cross Tabulation: Initial Thoughts on a Bike Share Pilot by Potential Negative Impact		Potential Negative Impact					
		Bike clutter / eyesore	Improperly parked bikes	Potential for injury	Cost to the City	I see no significant concerns	Total
What are your initial thoughts on regulating bike share to operate in Kirkland for a one-year pilot?	Support	115 20.4%	248 43.9%	32 5.7%	35 6.2%	135 23.9%	565 63.8%
	Oppose	129 50.0%	77 29.8%	25 9.7%	22 8.5%	5 1.9%	258 29.1%
	Not sure	13 20.6%	19 30.2%	6 9.5%	14 22.2%	11 17.5%	63 7.1%
Total		257 29.0%	344 38.8%	63 7.1%	71 8.0%	151 17.0%	886 100.0%





Possible Performance Measures for a Pilot Bike Share Program

- Negative Impacts
- Positive Impacts
- Customer Service



Questions?